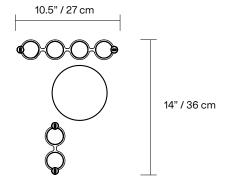
# Silo 10

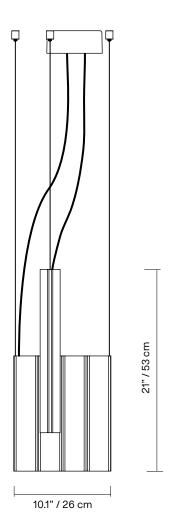


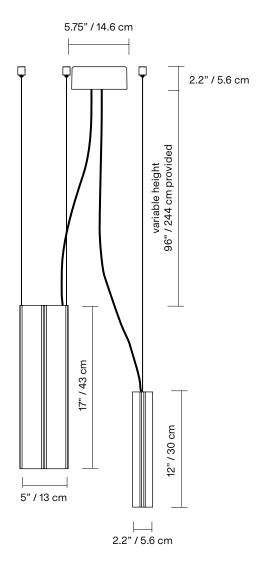
The Silo collection inhabits many worlds at once, creating a striking metaphor for duality. Mysterious yet inviting, the true magic lies in how its rhythmic curves shape light and space around it. Made using custom aluminium extrusions, the modular uplight-downlight creates a theatrical yet sleek composition

| TYPE                  | Suspension  |  |
|-----------------------|---|--|
| CONSTRUCTION          | Powder coated, mirror polished or tumbled<br>aluminum body<br>Powder coated canopy<br>Polycarbonate lens<br>Polyurethane cord |  |
| SPECIFICATIONS        | Power consumption: 29.6W  |  |
|                       | Colour temperature:<br>3000K<br>2700K<br>dim to warm 3000K to 2200K<br>dim to warm 2700K to 2200K                             |  |
| CONTROL               | 120/277V on/off, 0-10V, or phase dimming (120V only) 220-240V: On/Off, Phase Dimming, DALI                                    |  |
| CORD LENGTH           | 120" / 304 cm   |  |
| STAINLESS STEEL CABLE | 96" / 244 cm  |  |
| WEIGHT                | 2SB - 3.71lb / 1.4KG<br>4SA- 5.49lb / 2.5KG   |  |
| CERTIFICATIONS        | <sup>©</sup> us (€ vKo <u>HS</u> Ø IP20   |  |
| WARRANTY              | 2 years   |  |

## Spec Drawings Suggested installation







<sup>\*</sup>dimensions are approximate and may vary slightly

### **FINISH** PALETTE 1 TΑ BG Mirror Tumbled Textured Textured Textured aluminum polished black white beige Wrinkled Textured Textured Glossy Textured dusty pink terracotta aubergine oxblood midnight blue CORD

## Black



White Cumin

### MOUNTING



Surface mounted

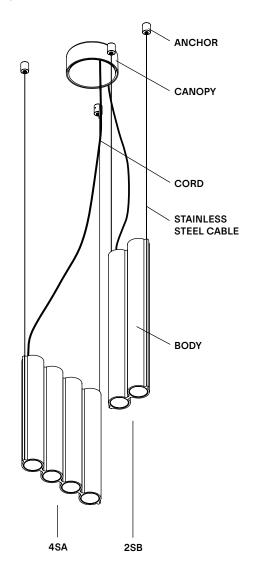
### CONFIGURATION



### **NOTES**

- Must be installed by an electrician
- Ceiling anchors not meant for slanted ceilings (available upon request)
- LED may only be changed by Lambert & Fils or other authorized personnel
- Not protected against liquids (refer to IP20)
- Additional charges for modifications or for special orders
- Please refer to maintenance sheet on our website for cleaning instructions

### LAMP ANATOMY



|  |   | Example           | Fill with your selection |
|--|---|-------------------|--------------------------|
| COLLECTION   | SIL<br>Silo   | SIL               | SIL                      |
| MODEL  | 10  | 10                | 10                       |
| BODIES (All choices other than Palette 1 are a monochrome cluster) | P1 Palette 1 (2SB in tumbled aluminum, 4SA in mirror polished aluminum) BK Textured black WH Textured white MR Mirror polished aluminum TA Tumbled aluminum BG Textured beige DP Wrinkled dusty pink TC Textured terracotta AU Textured aubergine OB Glossy oxblood MB Textured midnight blue CC Custom colour* | P1                |                          |
| CORD   | BK Black WH White CU Cumin  | ВК                |                          |
| CANOPY AND ANCHORS   | BK Textured black WH Textured white BG Textured beige DP Wrinkled dusty pink TC Textured terracotta AU Textured aubergine OB Glossy oxblood MB Textured midnight blue CC Custom colour*   | ВК                |                          |
| MOUNTING   | SM Surface mounted  | SM                | SM                       |
| COLOUR TEMPERATURE (CCT)   | WL Warm light (2700K) NL Neutral light (3000K) D27 Dim to warm (2700K-2200K) D30 Dim to warm (3000K-2200K) CCT Other CCT available upon request**   | WL                |                          |
| DIMMING  | ZT 0-10V (120VAC only) PH Phase dimming DA DALI (220-240VAC only)   | ZT                |                          |
| FULL SKU   |   | SIL10P1BKBKSMWLZT |                          |
|  |   | NOTES             |                          |

NOTES

<sup>\*</sup>Custom colour available upon request. Material library on website.

\*\*Specific CCT selection only available in 100k increments, from 2200K to 4000K inclusively and not available with Dim-to-Warm feature.